

2023.12



Azabudai Hills (Opened on November 24)



01 Overview of Interim Financial Results for FY2023

02 Financial Forecasts for FY2023

03 Ongoing Projects

04 Referential Materials

Overview of Interim Financial Results for FY2023(Consolidated)



(Billions of yen)

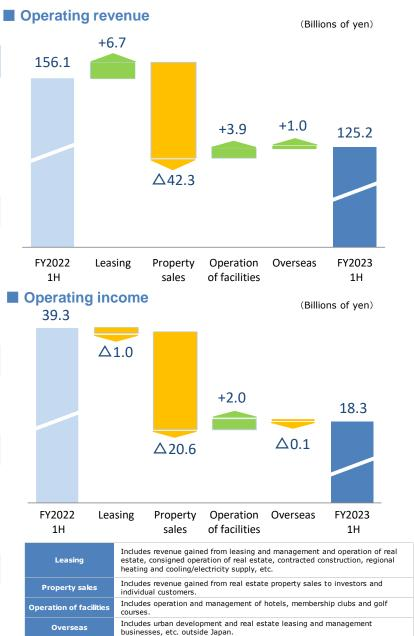
	FY2022	FY2023	change `	YoY
	1H	1H	JPY	%
Operating revenue	156.1	125.2	△30.8	△20%
Operating income	39.3	18.3	△21.0	△53%
Ordinary income	39.0	17.2	△21.8	△56%
Profit attributable to owners of parent	26.2	13.7	△12.5	△48%

	FY2022	FY2023 1H	chang	je
Total assets	2,608.4	2,643.4	+34.9	+1%
Interest-bearing debt	1,602.0	1,631.4	+29.4	+2%
Equity	674.6	690.3	+15.7	+2%
Equity ratio	25.9%	26.1%	+0.3%	_
(After considering equity capital attributes of hybrid securities)	(28.7%)	(29.0%)		
Net D/E ratio(After considering equity capital attributes of hybrid securities)	1.66	1.79	+0.13	-

Consolidated Income Statement for FY2023 First Half Period



			(Ві	llions of yen)
	FY2022 1H	FY2022 FY2023 1H 1H		YoY %
Leasing	83.9	90.6	JPY +6.7	70
Property sales	50.2	7.9	△42.3	
Operation of facilities	11.1	15.1	+3.9	
Overseas	13.5	14.5	+1.0	
Operating revenue	156.1	125.2	△30.8	△20%
Leasing	17.5	16.5	△1.0	
Property sales	24.2	3.5	△20.6	
Operation of facilities	△ 0.6	1.3	+2.0	
Overseas	4.6	4.5	△0.1	
Operating income	39.3	18.3	△21.0	△53%
Non-operating income	4.3	3.9	△0.3	
Non-operating expenses	4.6	5.0	+0.4	
Ordinary income	39.0	17.2	△21.8	△56%
Extraordinary income	0.3	3.5	+3.1	
Extraordinary losses	0.4	0.1	△0.3	
Income before income taxes	38.9	20.6	△18.3	
Profit attributable to owners of parent	26.2	13.7	△12.5	△48%
	14.2	16.1	+1.8	

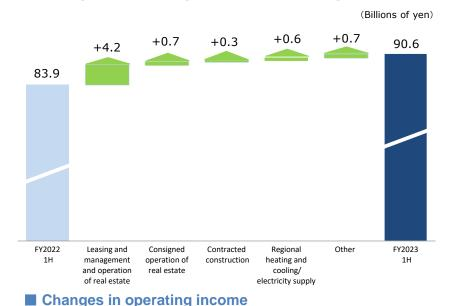


FY2023 First Half Period ~Segment Overview (Leasing) ~

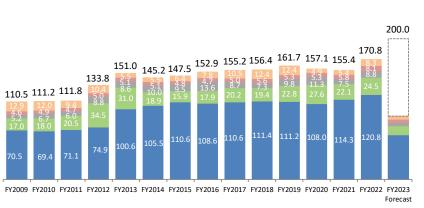


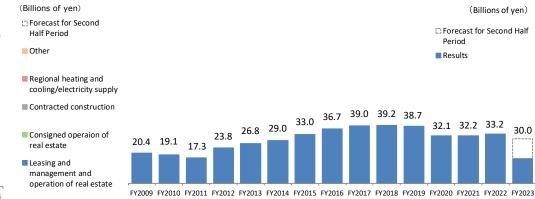
	FY2022 1H	FY2023 1H	change	(Billions of yen) FY2023 Forecast
Operating revenue	83.9	90.6	+6.7	200.0
Leasing and management and operation of real estate	59.1	63.4	+4.2	-
Consigned operation of real estate	12.3	13.0	+0.7	-
Contracted construction	4.4	4.7	+0.3	-
Regional heating and cooling/electricity supply	4.1	4.8	△0.6	_
Other	3.7	4.4	+0.7	-
Operating income	17.5	16.5	△1.0	30.0

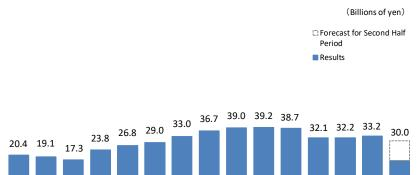
■ Changes in operating revenue for each segment



■ Changes in operating revenue



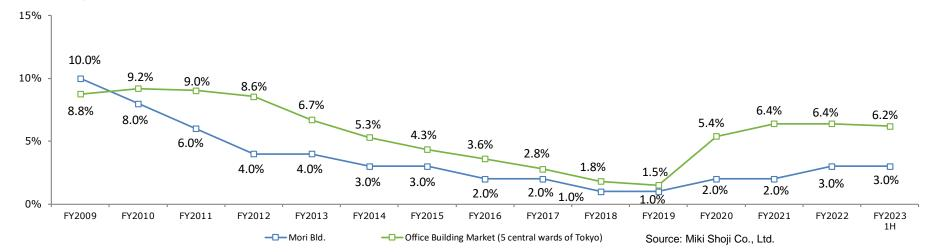




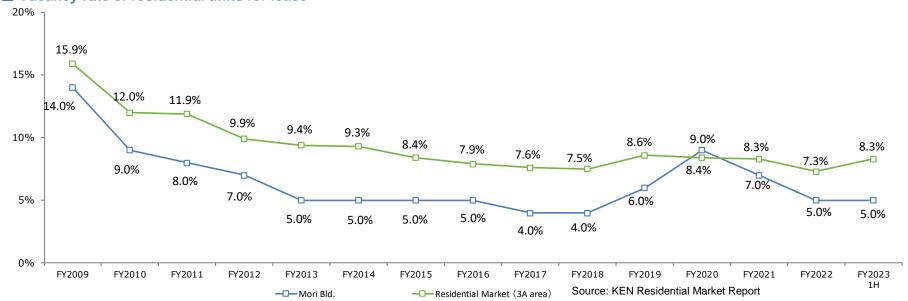
Segment Overview (Leasing) ~Vacancy rate~



Vacancy rate of offices for lease



■ Vacancy rate of residential units for lease



FY2023 First Half Period ~Segment Overview (Property sales) ~



				(Bil	lions of yen)
		FY2022 1H	FY2023 1H	change	FY2023 Forecast
Opera	ting revenue	50.2	7.9	△42.3	94.0
Real inves	estate sales business for tors	-	7.9	+7.9	-
	ential sales business for dual customers	50.2	-	△50.2	_
Operat	ing income	24.2	3.5	△20.6	51.0

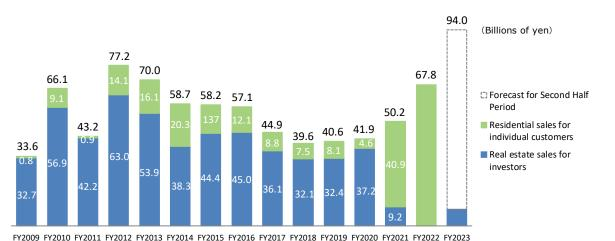
■ Residential sales business



Azabudai Hills Mori JP Tower (Aman Residences, Tokyo)

XScheduled for delivery in the second half

■ Changes in operating revenue



FY2023 First Half Period ~Segment Overview(Operation of facilities) ~




(Billions of yen)	
-------------------	--

	FY2022 1H	FY2023 1H	change	FY2023 Forecast
Operating revenue	11.1	15.1	+3.9	36.0
Hotels	7.6	11.0	+3.4	
Membership clubs	2.5	2.9	+0.4	
Golf courses	1.0	1.0	+0.0	-
Operating income	△ 0.6	1.3	+2.0	3.0

Golf courses


 SHISHIDO HILLS Country Club
 「BMW Japan Golf Tour Championship Mori Building Cup 2023」
 1-4 Jun 2023



■ Major facilities operated by Mori Building Group

Hotels

Grand Hyatt Tokyo



Presidential Suite

Andaz Tokyo



Andaz Sky Suite

• SHIZU HILLS Country Club

| SHIZU HILLS LADIES MORI
| BUILDING CUP |
| 25-27 Oct 2023



FY2023 First Half Period ~Segment Overview (Overseas) ~



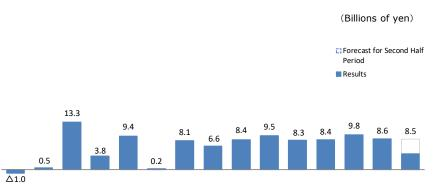
	FY2022 1H	FY2023 1H	change	Billions of yen) FY2023 Forecast
Operating revenue	13.5	14.5	+1.0	28.0
Offices	11.2	11.3	+0.1	-
Hotels, etc.	2.3	3.2	+0.8	-
Operating income	4.6	4.5	△0.1	8.5

Offices	Leasing and management of offices and stores such as "Shanghai World Financial Center", "Hang Seng Bank Tower", etc.
Hotels, etc.	Operation of facilities such as "Park Hyatt Shanghai", etc.

■ Changes in operating revenue (Billions of yen) Forecast for Second Half Period ■ Hotels, etc. 35.2 31.2 Offices 30.3 30.0 28.3 28.0 26.6 27.2 26.4 23.7 24.1 17.9

FY2009 FY2010 FY2011 FY2012 FY2013 FY2014 FY2015 FY2016 FY2017 FY2018 FY2019 FY2020 FY2021 FY2022 FY2023

■ Changes in operating income

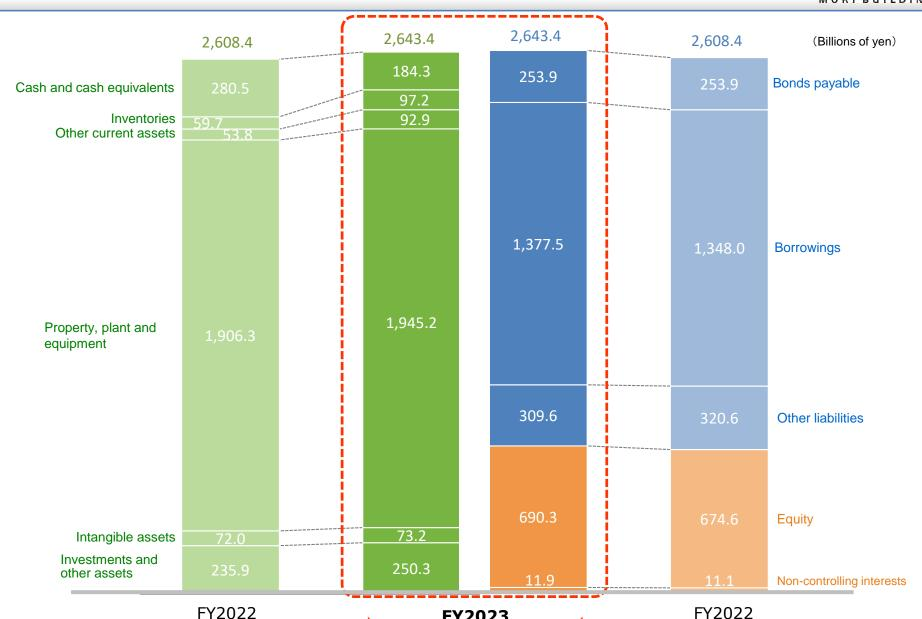


FY2009 FY2010 FY2011 FY2012 FY2013 FY2014 FY2015 FY2016 FY2017 FY2018 FY2019 FY2020 FY2021 FY2022 FY2023 Forecast

Forecast

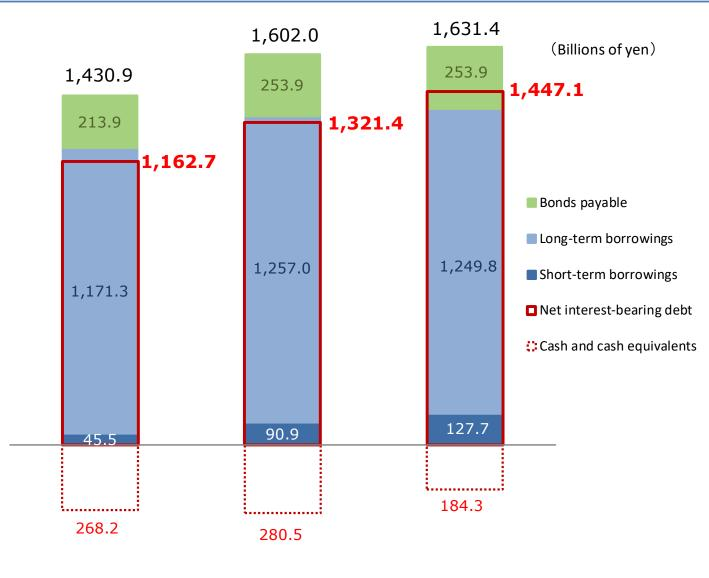
Summary of Consolidated Balance Sheet for FY2023 First Half Period





Status of Interest-bearing Debt for FY2023 First Half Period





FY2021 FY2022 FY2023 1H

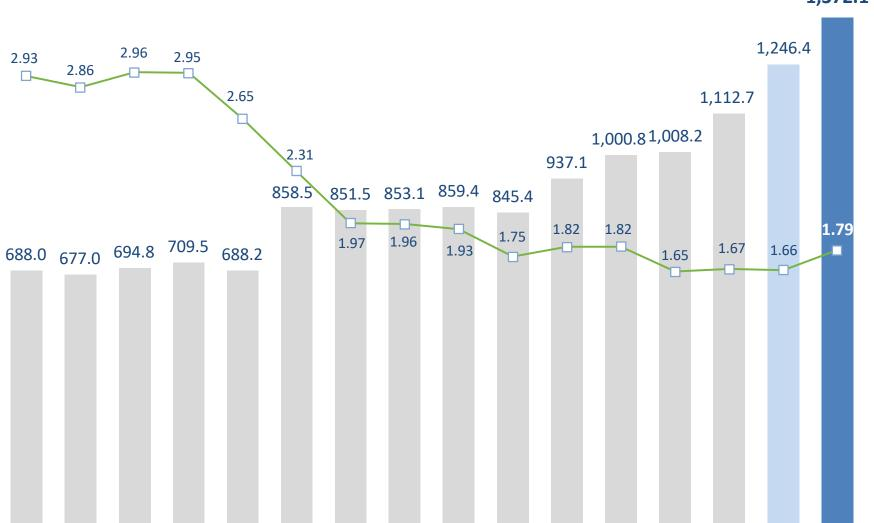
Changes in Net Interest-bearing Debt and Net DER

* After considering equity capital attributes of hybrid securities



(Billions of yen)

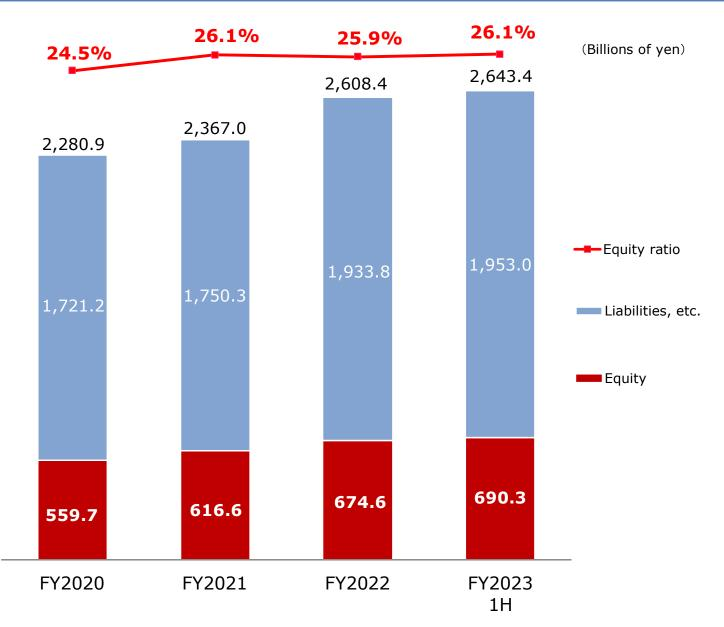




FY2008 FY2009 FY2010 FY2011 FY2012 FY2013 FY2014 FY2015 FY2016 FY2017 FY2018 FY2019 FY2020 FY2021 FY2022 FY2023

Status of Equity (Ratio) for FY2023 First Half Period

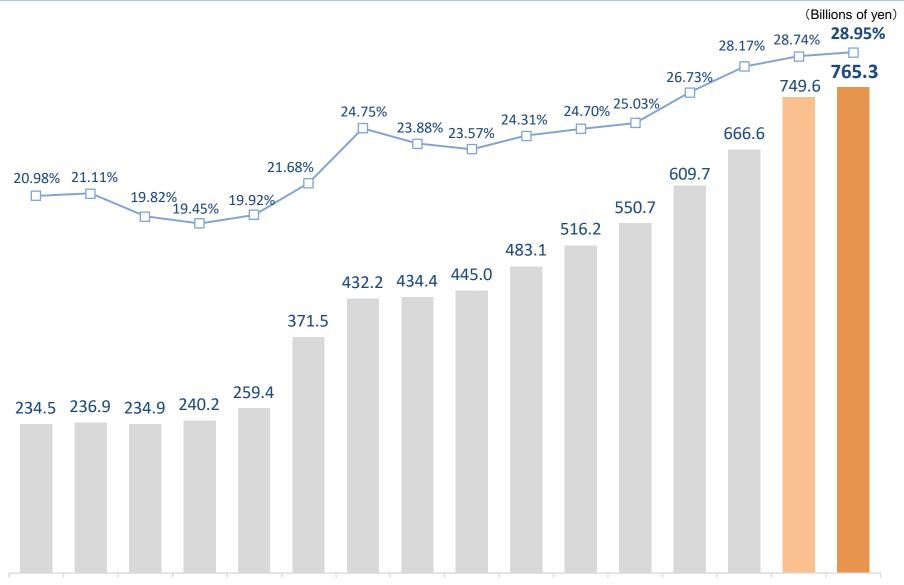




Changes in Equity (Ratio)







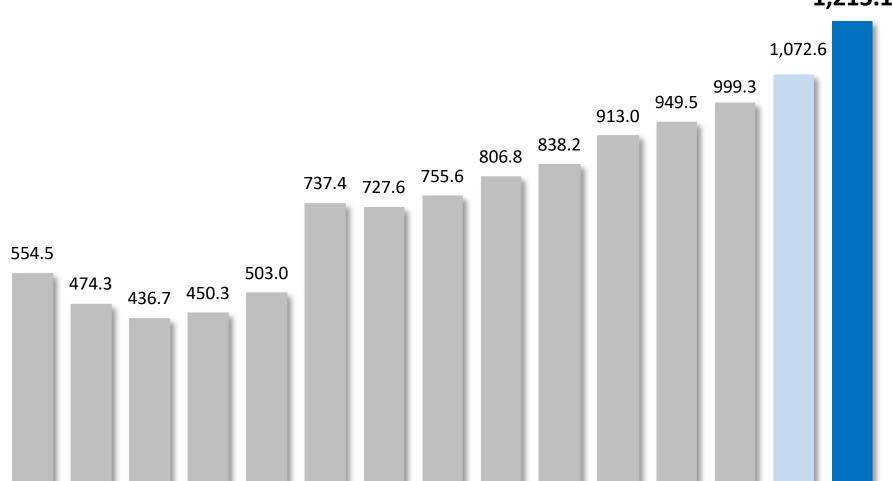
FY2008 FY2009 FY2010 FY2011 FY2012 FY2013 FY2014 FY2015 FY2016 FY2017 FY2018 FY2019 FY2020 FY2021 FY2022 FY2023

Income Generating Assets Unrealized Gains



(Billions of yen)





FY2009 FY2010 FY2011 FY2012 FY2013 FY2014 FY2015 FY2016 FY2017 FY2018 FY2019 FY2020 FY2021 FY2022 FY2023



01 Overview of Interim Financial Results for FY2023

02 Financial Forecasts for FY2023

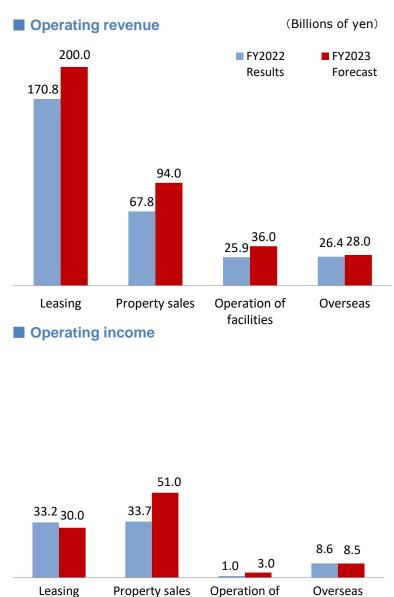
03 Ongoing Projects

04 Referential Materials

Financial Forecasts for FY2023



		(E	Billions of yen)
	FY2022	FY2023 Forecast	change
Operating revenue	285.5	353.0	+67.4
Leasing	170.8	200.0	+29.1
Property sales	67.8	94.0	+26.1
Operation of facilities	25.9	36.0	+10.0
Overseas	26.4	28.0	+1.5
Operating income	63.4	75.5	+12.0
Leasing	33.2	30.0	△3.2
Property sales	33.7	51.0	+17.2
Operation of facilities	1.0	3.0	+1.9
Overseas	8.6	8.5	△0.1
Ordinary income	60.5	65.0	+4.4
Profit attributable to owners of parent	44.1	47.0	+2.8



facilities



01 Overview of Interim Financial Results for FY2023

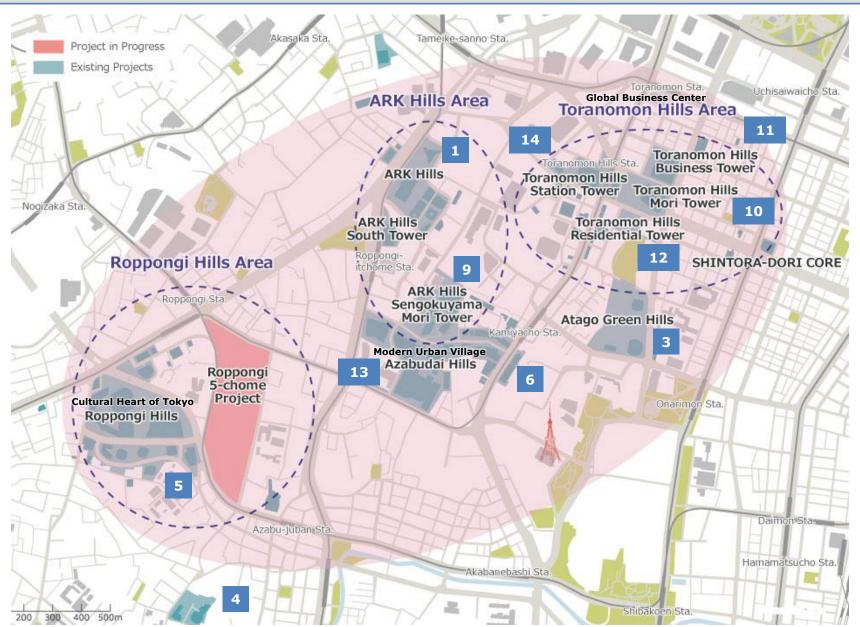
02 Financial Forecasts for FY2023

03 Ongoing Projects

04 Referential Materials

Ongoing Projects





Portfolio (Major Properties)



		2	3		4	5	6	7
Name of the property	ARK Mori Building	Hang Seng Bank Tower	Atago Gi	reen Hills	Motoazabu Hills Forest Tower	Roppongi Hills Mori Tower	Holland Hills Mori Tower	Omotesando Hills
ргоретсу	_		MORI Tower	Forest Tower	Forest Tower	Mori Tower	Mori Tower	
Location	Akasaka, Minato-ku	Pudong , Shanghai	Atago, M	1inato-ku	Motoazabu, Minato-ku	Roppongi, Minato-ku	Toranomon, Minato-ku	Jingumae, Shibuya-ku
Completion date	March 1986	April 1998	July 2001	October 2001	May 2002	April 2003	February 2005	January 2006
Number of floors	37 above ground 4 underground	46 above ground 4 underground	42 above ground 2 underground	42 above ground 5 underground	29 above ground 3 underground	54 above ground 6 underground	24 above ground 2 underground	6 above ground 6 underground
Total floor area	181,833㎡	116,824㎡	86,570m²	62,475m ²	45,023㎡	379,408㎡	35,656m²	34,062m²

	8	9	10	11	12	13	14 A-186
Name of the property	Shanghai World Financial Center	ARK Hills Sengokuyama Mori Tower	Toranomon Hills Mori Tower	Toranomon Hills Business Tower	Toranomon Hills Residential Tower	Azabudai Hills Mori JP Tower	Toranomon Hills Station Tower
Location	Pudong District , Shanghai	Roppongi, Minato-ku	Toranomon, Minato-ku	Toranomon, Minato-ku	Atago,Minato-ku	Azabudai,Minato-ku	Toranomon, Minato-ku
Completion date	August 2008	August 2012	May 2014	January 2020	January 2022	June 2023	July 2023
Number of floors	101 above ground 3 underground	47 above ground 4 undertground	52 above ground 5 underground	36 above ground 3 underground	54 above ground 4 underground	64 above ground 5 underground	49 above ground 4 underground
Total floor area	381,600㎡	143,426㎡	244,360㎡	172,925㎡	121,000㎡	461,770㎡	236,640㎡

Azabudai Hills opening

Modern Urban Village Embracing Green & Wellness



- This "Hills of the Future" complex, boasting an overwhelming scale and impact, opened on Nov. 24, 2023.
- The skyscraper, which rises from a lush green environment at its base, embodies the Vertical Garden City concept by integrating diverse urban functions including offices, residences, a hotel, an international school, and retail and cultural facilities.
- Azabudai Hills has created a vast open space filled with greenery in the heart of Tokyo. Supported by its "Green" and "Wellness" pillars, it provides an exceptionally verdant environment where diverse people can come together in harmony with nature to form a community and genuinely enjoy life together.



©DBOX for Mori Building Co., Ltd. Azabudai Hills from Sakurada

Street (from Kamiyacho vicinity)



Azabudai Hills (September 13, 2023)



Central Green

1990	2000	2010	2020	
Council of Redeveloping Cities established (1989)		velopment		on plan 019)

Site area	8.1ha	
Ground area	63,900m ²	
Total floor area	861,700m ²	
Construction start	August 2019	
Opening	November 2023	

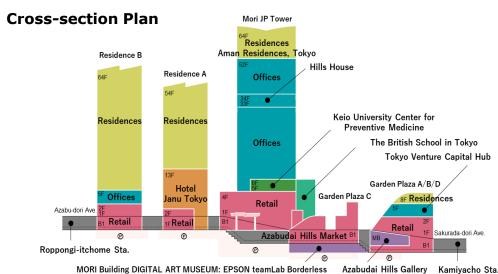
Azabudai Hills

Green & Wellness: Modern Urban Village











Garden Plaza



Sakura-asa Street



Logo design expresses city concept

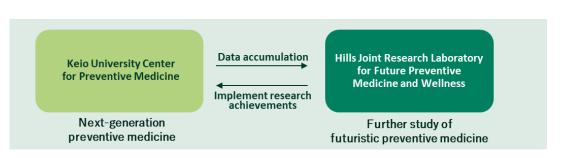
Joint Lab with Keio University for Preventive Medicine and Wellness



- Keio University Center for Preventive Medicine opened in Mori JP Tower (5-6 fl.), Azabudai Hills on Nov. 6, 2023.
- The center is equipped with the latest medical equipment and a highly specialized medical team that provides personalized medical examinations tailored to the individualized needs of each patient. The center also collaborates with other facilities in Tokyo to support wellness throughout the complex.
- The Joint Research Laboratory collaborates with the Center on conducting research in Azabudai Hills and applying the findings to create a community of truly abundant health where people of all generations can live and work vibrantly, both physically and mentally.



Structure of membership program



慶應義塾大学予防医療センター 開所式

Opening ceremony on October 4



5th floor entrance, Preventive Medical Center

22


One of Tokyo's Largest International Schools



- The British School in Tokyo, one of Tokyo's largest international schools opened on August 30 as an institution of learning situated in a rich environment in the heart of the city.
- The school, which draws on a 34-year history and British-style educational curriculum, offers a learning environment steeped in international culture for students from more than 60 countries. Surrounded by nature, the school nurtures internationally minded students and prepares them to face the challenges of future society.















Gymnasium

Indoor pool

Location: International School, floors B1-7

(Mori JP Tower)

Site area: About 15,000 m²

About 700 (as of August 30) Students: Two, each about 900 m² Yards:

August 30, 2023 Opening:

MORI Building DIGITAL ART MUSEUM: EPSON teamLab Borderless Relocation from Odaiba Area to open at Azabudai Hills



- MORI Building DIGITAL ART MUSEUM: EPSON teamLab Borderless, which Mori Building established and operated in collaboration with teamLab, will be relocated to central Tokyo's Azabudai Hills in early February 2024.
- The digital art museum, which opened in June 2018 in the Odaiba area's Palette Town mall and entertainment complex, attracted 2.3 million visitors from more than 160 countries in its first year. About half of the visitors came from overseas. The museum earned numerous prestigious national and international awards, including being named as one of the World's Greatest Places 2019 by the U.S. magazine Time. The museum quickly became known globally as one of Tokyo's most popular destinations.
- The newly reestablished digital art museum, which will continue to deliver unique guest experiences based on its concept of "Wander, explore, discover in one borderless world," will steadily renew exhibits that blur the boundaries between guests and artworks. Once reopened, the museum is expected to strengthen its reputation as one of Tokyo's leading destinations, attracting visitors from around the world.



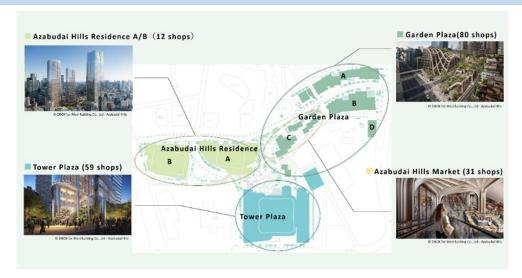
©teamLab

Azabudai Hills

Commercial Area Supporting Enriched Lifestyles



- Some 150 retail facilities offering fashion goods, food, cosmetics, culture, art, wellness and more are being
 gathered in a setting with surprisingly lush greenery for a central-Tokyo location. The stores support the
 affluent lifestyles of people living, working and visiting Azabudai Hills. Customers can enjoy not only
 shopping but also the value of new experiences.
- A large food market called Azabudai Hills Market will be opened in late January on a basement level underneath the Central Green. Measuring some 4,000m², the market offers a wide assortment of carefully selected ingredients, inspired by the essential richness and enjoyment of food as well as Tokyo's rich food culture and the delights of healthy gourmet dining.



Retail areas: Approx. 23,000m²

Stores: About 150

Locations: Mori JP Tower, floors B1-4,

Residence A, floors 1-2, Residence B, floors B1-2 Garden Plaza A, floors B1-3 Garden Plaza B, floors B1-2 Garden Plaza C, floors B1-2 Garden Plaza D, floors B1-2



Tower Plaza



© DBOX for Mori Building Co., Ltd - Azabudai Hills Azabudai Hills Market (rendition) opening in late January

Azabudai Hills Housing that Maximizes the Richness of Urban Living



 Residences at Azabudai Hills, which total some 1,400 units, enable residents to live amidst abundant greenery while fully enjoying advanced and convenient urban facilities. The residences offer layouts, facilities and designs of the highest quality, including carefully designed common areas and personalized services as well as magnificent views of the heart of the city.



Azabudai Hills Residence A (320 units)



Azabudai Hills Garden Plaza Residence (31 units)



Azabudai Hills Residence B (970 units)



Aman Residences, Tokyo (91 units)

Azabudai Hills

"Janu Tokyo", a new sister brand of Aman



- The lower levels (floors 1–13) of Residence A will be home to a new hotel, Janu Tokyo, with 122 guest rooms ranging from 60m2 standard rooms to 284m² Janu Suites.
- As a new sister brand of Aman, this will be the global debut of the modern and invigorating Janu brand, the name in Sanskrit meaning "soul."
- Like Aman, Janu will offer an unparalleled guest experience, but it will also provide a vibrant social scene in contrast to Aman's serene retreats.
- Denniston Architects led by Jean-Michel Gathy designed the interior.
- Janu Tokyo will feature a 4,000m² wellness center, one of the largest for any hotel in Tokyo, as well as eight dining venues and bars to welcome both domestic and international guests.





Location: Residence A (floors 1-13) Guest rooms: 122
Total area: 24,600m² Standard rooms: 60m²

Wellness center: 4,000m² Interior design: Denniston Architects

Facilities: Restaurants, café, bar, wellness facilities and more

Azabudai Hills

Verdant Complex Functioning as One Unified Workplace



- The verdant Azabudai Hills complex functions as one unified workplace. Office space totaling 214,500m² is offered mainly on floors 7 to 52 of Mori JP Tower, Garden Plaza and Residence B to support diverse workstyles.
- Hills House on floors 33 and 34 is a base that allows tenant companies and their employees to use the entire complex as a workplace. It functions like a "clubhouse" where workers meet across company boundaries.
 Special mechanisms allow various functions and services in the complex to be customized to connect individual offices and the complex so that people can work together to create more ideal ways of working.
- Tokyo Venture Capital Hub, Japan's first large-scale venture capital hub, brings together Japan Venture Capital Association (JVCA), top independent venture capitalists (VCs) and some 70 corporate venture capitalists (CVCs) backed by major Japanese corporations. As a base for supplying risk-money indispensable for startup growth, the Hub is a catalyst for revitalizing the Japanese economy.

Hills House



© DBOX for Mori Building Co., Ltd - Azabudai Hills

Members Lounge offering
diverseworkstyles and wellness services



© DBOX for Mori Building Co., Ltd - Azabudai Hills Sky Room restaurant/space for seminars, corporate chartering, banquets, and more



© DBOX for Mori Building Co., Ltd - Azabudai Hills
Dining 33, a grand bistro for
business and private needs



© DBOX for Mori Building Co., Ltd - Azabudai Hills Grand Staircase where people interact for discovery

Tokyo Venture Capital Hub



Selected venture-capital firms in residence





















Toranomon Hills Station Tower Completes Toranomon



- Toranomon Hills Station Tower's opening completes the expansion and evolution of Toranomon Hills.
- The Station Tower features a station plaza called Station Atrium and a 20-meter-wide pedestrian deck called T-Deck on Sakurada-dori Avenue, both of which help to make the subway station a more lively and dynamic area.
- Now covering 7.5 hectares and 800,000 m² of floor area, Toranomon Hills integrates diverse urban functions and both road and rail infrastructure as a new international hub and global business center to attract global players with a scale and impact comparable to that of groundbreaking Roppongi Hills.





Toranomon Hills (September 12, 2023)

	2014	2015	2016	2017	2018	2019	2020	2021	2022	2023
Toranomon Hills Mori Tower	●Jun.C	Opened								
Toranomon Hills Business Tower		●Jul. City	planning ap ●Jan.Rede		truction start sociation est		●Jan. Con	npletion		
Toranomon Hills Residential Tower		●Sep.	Cityplanning		structionstarte	ed .			Jan. Com	pletion
Toranomon Hills Station Tower				●Mar. City	planning ap ●Nov	.Redevelopn		ion establish ction started		Jul. ● Completion
Toranomon Hills Stat	ion						●Jun.O	pened		Oct. Opened

Toranomon Hills Area Project (total of 4 buildings)

Site area : 7.5ha Total floor area : 792,000m² Offices : 305,000m² Residences : 730 units Retail facilities : 26,000m² : 21,000m² Green area

Toranomon Hills Mori Tower

Opened in June 2014

Ground area : 17,069m² Total floor space: 244,360m² : 247m/52 floors

Configuration: Offices, retail facilities, residences, hotel, conference facilities, etc.

Toranomon Hills Business Tower

Opened in June 2020

Ground area : 10,065m² Total floor space: 172,925m2 Heiaht : 185m/36 floors

: Offices, retail facilities, incubation center, bus terminal, etc.

Toranomon Hills Residential Tower

Completed in January 2022 Ground area : 6,535m² Total floor space: 121,000m² : 220m/54 floors

: Residences, retail facilities, childcare, Configuration

spa, etc.

Toranomon Hills Station Tower

Opened in October 6, 2023 Ground area : 13,960m² Total floor space: 236,640m² : 266m/49 floors Configuration

: Offices, retail facilities, hotel,

interactive communication facilities, etc.

Toranomon Hills Station Tower Open and Lively Station Atrium Created through Integrated Development of Station and Surrounding Area



- The Station Atrium plaza (2,000m²) will be created through the integrated development of Toranomon Hills Station on the Tokyo Metro Hibiya Line and the Toranomon Hills Complex.
- The Station Atrium is a three-story vaulted space combining coordinated and complementary urban and transportation functions. It is richly illuminated with natural light, creating a bright and open all-weather area that makes people forget they are actually below ground level. It's the first time such an expansive open space has been created in a Japanese subway station.
- Providing direct connections between the station plaza and nearby facilities for events and shopping, the Station Atrium will be a bustling space with a steady flow of people from morning till night.





Station Atrium

Cross-section plan (rendition)

Toranomon Hills Station Tower

Retail Facilities Centered on T-Market



- Toranomon Hills Station Tower's retail space, totaling some 14,400m², encompasses nine floors (B2-7) and some 80 stores that support the work and lives of global players, including office workers and residents.
- T-Market, which is directly connected to the Station Atrium, features the area's first large-scale select shop operated by BAYCREW's, and the CARAPPO comprehensive wellness center measuring some 2,000m², an unprecedented size for central Tokyo.
- T-Market restaurants offer high-quality, reasonably priced menus, many curated by acclaimed chefs and pâtissiers, including some with Michelin or Bib Gourmand credentials. On November 24, 13 more locations opened, bringing the total to 27.
- Another 26 distinctive restaurants and shops will open on January 16, 2024, expanding Toranomon Hills' commercial facilities to some 2.5 times the original number.



Queue in front of T-Market on opening day



Scene inside T-Market

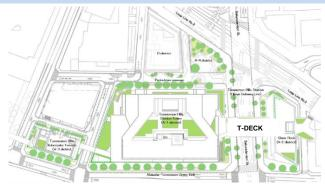
Toranomon Hills Station Tower 20m-wide Pedestrian Deck Functions as an Additional Square



- The large-scale pedestrian deck is nicknamed T-Deck and boasts a generous width of 20 meters. This
 elevated walkway, which passes through the Station Tower's T-Deck, will arch over Sakurada-dori Avenue
 (National Route 1) to merge with Mori Tower's Oval Square. It will be the main east-west route used by
 pedestrians to cross the area and its busy arterial road, helping to safely separate people and vehicles.
- T-Deck will facilitate barrier-free accessibility to Toranomon Hills' various facilities. It will also provide barrier-free access to Toranomon Station on the Tokyo Metro Ginza Line, Toranomon Hills Station on the Tokyo Metro Hibiya Line as well as a bus terminal served by airport limousine buses and rapid transit buses (BRT) connecting Tokyo's downtown and waterfront areas.
- In conjunction with Mori Tower's Oval Square, T-Deck will also boost the liveliness of the area by functioning as an additional square connecting people in Toranomon Hills.



T-Deck across Sakurada-dori



Station Tower site plan



Toranomon Hills Station Tower

TOKYO NODE: Interactive Communication Facility Connecting Tokyo with the World



- The top floors of Toranomon Hills Station Tower (45th to 49th floors and a section of the 8th floor) will be home to TOKYO NODE, a 10,000m² interactive communication facility designed to connect Tokyo with the world as a nexus for disseminating new experiences, values, content and information created through collaborations that transcend domains such as business, art, entertainment, technology and fashion.
- To enhance the facility's capacity as a highly functional and distinctive space for communication and knowledge sharing, wholly unlike traditional conference and banquet facilities, TOKYO NODE's 8th floor laboratory will bring together outstanding talent for joint research on future urban experiences.
- The tower's rooftop will feature a sky garden, pool, and two restaurants curated by world-class chefs.



©DBOX for Mori Building Co., Ltd.



©DBOX for Mori Building Co., Ltd. TOKYO NODE HALL (rendition)





©DBOX for Mori Building Co., Ltd. TOKYO NODE LAB (rendition)



TOKYO NODE SKY GARDEN & POOL

Toranomon Hills Station Tower TOKYO NODE's Commemorative Opening Project



- In conjunction with Mori Tower's Oval Square, T-Deck will also boost the liveliness of the area by functioning as an additional square connecting people in Toranomon Hills.
- To celebrate the opening of TOKYO NODE, "Syn: Unfolded Horizons of Bodily Senses" by Rhizomatiks & ELEVENPLAY was staged as an immersive performance in a 1,500m² exhibition space that visitors could step into.
- Rhizomatiks, a creative team led by Daito Manabe and Motoi Ishibashi, and ELEVENPLAY, a dance company led by MIKIKIKO, gave performances from October 6 to November 12 to reexamine human senses in the AI age, presenting 24 dancers in a space that transformed as audience members entered the venue.
- The second commemorative exhibition, "Mika Ninagawa: Eternity in a Moment" by photographer and director Mika Ninagawa, will be held from December 5, 2023 to February 25, 2024.



"Syn: Unfolded Horizons of Bodily Senses," by Rhizomatiks & ELEVENPLAY




Intersecting Future, an exhibit in "Mika Ninagawa Eternity in a Moment" (Rendition)

Toranomon Hills Station Tower Hotel Toranomon Hills: Tokyo's First Unbound Collection by Hyatt to open on December 6



- Toranomon Hills Station Tower (1st and 11th to 14th floors) will be home to Hotel Toranomon Hills, which will feature 205 guest rooms, including standard rooms from 27m² to 34m² and maisonette suites offering 160m² of spacious comfort.
- The hotel brand is "The Unbound Collection by Hyatt," which will be making its debut in Tokyo as a part of the company's "Independent Collection." The brand comprises a curated compilation of one-of-a-kind hotels offering premium facilities, amenities and unique experiences of the highest originality and quality.
- The concept of Hotel Toranomon Hills is that of a hotel connected to diverse facilities and functions. It will serve as an "urban living room of Toranomon" welcoming a variety of guests with its restaurant, cafe and lounges open to the city.
- The hotel's interior design is by Space Copenhagen of Denmark, which is making its first appearance in Japan. The design is based on Scandinavian architectural style incorporating simplicity and natural materials, blended with Japanese traditional architecture, to express a new type of luxury hotel inspired by the aesthetics and practicality of Japanese architecture.





TORANOMON HILLS



Azabudai Hills and Toranomon Hills Area Project Precertified under LEED ND, LEED BD+C (CS), and WELL Standards



- Mori JP Tower in Azabudai Hills and the A-1 District of Toranomon Hills Station Tower both received WELL precertifications for their office spaces and retail facilities. Once completed, both projects are expected to obtain top Platinum-level WELL certifications.
- Also, Azabudai Hills and Toranomon Hills both received top Platinum-level LEED ND precertifications from the U.S. Green Building Council (USGBC).
- In addition, Mori JP Tower in Azabudai Hills and Toranomon Hills Station Tower both received top Platinumlevel BD+C precertification for efficiency and are expected to be certified as environmentally friendly office spaces and retail facilities. Worldwide, there are few other cases of LEED ND and LEED BD+C (CS) certifications both being obtained.

WELL = WELL Building Standard

LEED = Leadership in Energy & Environmental Design, ND=Neighborhood Development, and BD+C (CS)=Building Design and Construction/Core and Shell Development



©DBOX for Mori Building Co., Ltd. - Azabudai Hills Azabudai Hills with greenery (rendition)

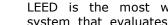


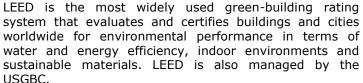
Oval Square at Toranomon Hills Mori Tower



WELL is the world's first performance-based system for measuring, certifying and monitoring features of the built environment that impact human health and wellbeing through air, water, nourishment, light, fitness, comfort and mind. WELL is managed by the U.S. Green Building Council (USGBC).

Currently Mori JP Tower in Azabudai Hills is the world's largest precertified property and the A-1 District of Toranomon Hills Station Tower is Japan's second largest precertified property.





LEED ND Platinum Precertifications

The Azabudai Hills became Tokyo's first project to attain Platinum-level precertification in the ND category and the Toranomon Hills Area Project quickly followed as the second such project. It is rare for complexes in urban business areas to receive Platinumlevel precertification worldwide.



Twentieth Anniversary of Roppongi Hills (April 25, 2023)



- On April 25, 2003, 400 landowners joined Mori Building in creating Roppongi Hills, measuring some 12 hectares over a period of 17 years. Since then, this unprecedented urban center has attracted people, goods, money and information worldwide.
- Concentrating urban functions in skyscrapers opened up vast open spaces on the ground level for purposes such as greenery, cultural facilities and transportation infrastructure. This pioneered the "compact city" concept of combining urban functions within walking distance.
- Mori Building, the unified administrator of the area, set up a town management system to operate the Roppongi Hills like a "city." The magnetic appeal of Roppongi Hills has been continuously strengthened by keeping the complex fresh through organization of cultural events and the introduction of new commercial stores, as well as by steadily deepening ties with local people.






Mori Art Museum 20th Anniversary Exhibition

Our Ecology: Toward a Planetary Living



- Mori Art Museum, in commemoration of its 20th anniversary, is presenting "Our Ecology: Toward a Planetary Living," an exhibition running from October 18, 2023 to March 31, 2024.
- The exhibition features some 100 works by 34 artists from 16 countries, ranging from historical pieces to new works created especially for this exhibition, aiming to encourage viewers to reflect on environmental problems and other global issues from diverse perspectives.
- The organizers have created an environmentally sustainable exhibition by minimizing the impact of transporting artworks and saving resources by reusing selected walls and panels from a previous exhibition.





Our Ecology: Toward a Planetary Living Mori Art Museum, Tokyo, 2023 Photographed by Keizo Kioku



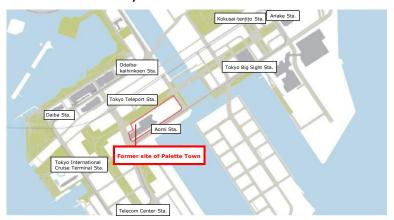
Asad Raza "Komorebi" (Dappled Sunlight) Our Ecology: Toward a Planetary Living Mori Art Museum, Tokyo, 2023 Photographed by Keizo Kioku

Repurposing former Palette Town site in Odaiba Immersive Fort Tokyo & City Circuit Tokyo Bay



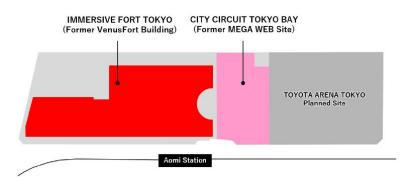
- On Tokyo's Odaiba (Aomi) waterfront, Mori Building is temporarily leasing parts of the former Palette Town (ceased operating on August 31, 2022) site to Katana Immersive LLC and TOM'S Inc.
- These locations will be the temporary homes of two cutting-edge urban entertainment facilities: Immersive Fort Tokyo, the world's first immersive theme park, and City Circuit Tokyo Bay, one of Japan's largest electric vehicle (EV) go-kart circuits.
- City Circuit Tokyo Bay opened on December 17 and Immersive Fort Tokyo will open in spring 2024.

Location and layout





Immersive Fort Tokyo

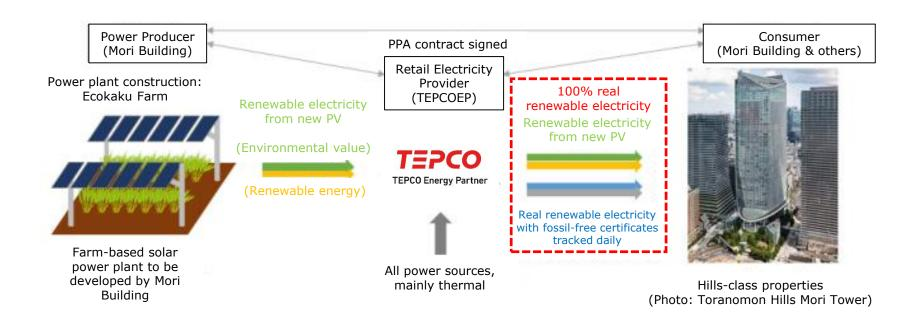




Six Farm-scale Solar Power Plants Totaling Some 10 Hectares



- From FY2023 to FY2024, Mori Building will be engaged in developing and operating six farm-scale solar power plants totaling about 10 hectares, aiming to promote both agriculture and solar power generation.
 The plants will use renewable energy sources to supply electricity to Toranomon Hills Mori Tower and other Hills-brand properties, targeting about 10-15% of the electricity consumed by each property.
- Under the Basic Agreement on Promotion of Decarbonization with Tokyo Electric Power Company Energy Partners, Inc., flexible energy supply to each Hills property is envisioned.
- Mori Building joined RE100 in Sept. 2022 and obtained SBTi certification in Dec. 2022, which enabled the company to shift 70% of its internal power consumption to renewable energy as of March 2023.





01 Overview of Interim Financial Results for FY2023

02 Financial Forecasts for FY2023

03 Ongoing Projects

04 Referential Materials

Business of the Mori Building Group





Leasing

- Leasing and management and operation of real estate
 - O Silent Partnership Roppongi Hills Financial Corp
 - O Silent Partnership AR · ONE
 - O Aomi T Special Purpose Company
 - O Aomi S1 Special Purpose Company
 - Mori Hills REIT Investment Corporation
- Consigned operation of real estate
 - O Mori Building Investment Management Co., Ltd.
- O Mori Urban Planning Corporation
- Contracted construction
- Regional heating and cooling/electricity supply
 - O Roppongi Energy Service Co., Ltd.
 - O ARK Hills Heating & Cooling Supply Co., Ltd.
 - O Toranomon Energy Network Co., Ltd.
- Other

Investment, observation deck , forum , etc.

Property sales

- Real estate sales business for investors
- Residential sales business for individual customers

Operation of facilities

- Hotel & Membership club
- O Mori Hospitality Corporation
- Golf
- O Mori building Golf Resort Co.,Ltd.
- Nursing home
 - ※ Prime Stage Co,. Ltd.

Overseas

- Offices
 - O Shanghai World Financial Center Co., Ltd.
 - O Shanghai Senmao International Real Estate Co., Ltd.
- Hotels, etc.
- O Shanghai Hills Hotel Management Co., Ltd.
- O Shanghai Hills Forum & City View Co., Ltd.
- O Mori Building China Shanghai) Co., Ltd.
- O Shanghai World Financial Center Investment Co., Ltd.
- O Shanghai World Financial Center Investment No.1 (Cayman) Limited
- O Shanghai World Financial Center Investment No.2 (Cayman) Limited
- O Shanghai World Financial Center Investment No.3 (Cavman) Limited
- O Mori Building Asia Pte. Ltd.

Bond Issuance Policy, Bond Specification and Redemption Schedule



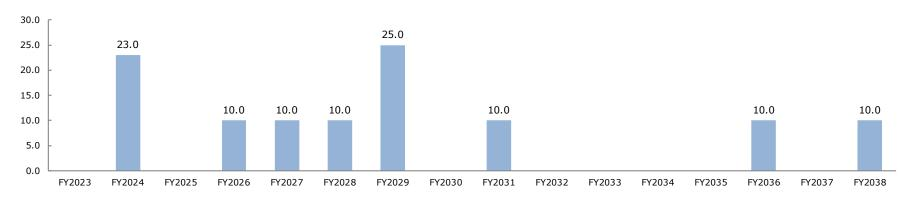
Bond Issuance Policy

Corporate bonds will be issued in a flexible manner, taking into account the level of other companies in the same industry and other factors, with a limit of 20% to 25% of non-consolidated interest-bearing debt for the time being, depending on market trends.

■ Details of bonds in issue (as of October 31, 2023)

Issue No.	Launch date	Maturity date	Years of maturity (Year)	Amount of bonds issued (Billions of yen)	Coupon Interest	Bp against government bonds	Bp against SWAP
14th Bond	8/8/2014	8/14/2024	10	13.0	0.861%	34.0bp	15.1bp
15th Bond	2/6/2015	2/13/2025	10	10.0	0.784%	43.0bp	16.4bp
16th Bond	4/24/2015	4/30/2027	12	10.0	1.002%	56.0bp	30.2bp
18th Bond	4/20/2016	4/25/2031	15	10.0	0.800%	75.0bp	48.4bp
19th Bond	7/5/2016	7/11/2036	20	10.0	0.830%	78.0bp	66.4bp
21st Bond	2/10/2017	2/16/2027	10	10.0	0.440%	34.5bp	10.0bp
23rd Bond	5/11/2018	5/17/2038	20	10.0	0.970%	44.7bp	28.0bp
24th Bond	8/10/2018	8/16/2028	10	10.0	0.460%	35.0bp	7.5bp
25th Bond	7/25/2019	7/31/2029	10	10.0	0.340%	48.6bp	26.7bp
26th Bond	11/8/2019	11/14/2029	10	15.0	0.320%	37.0bp	15.9bp
1st Subordinated bond	1/17/2019	1/31/2056	37	50.0	1.430%	158.0bp	137.0bp
2nd Subordinated bond	10/13/2020	10/19/2056	36	45.0	1.170%	127.1bp	120.0bp
3nd Subordinated bond	10/4/2022	10/11/2057	35	50.0	1.360%	130.0bp	-
Total Bond Balance	-	-	-	253.0	-	-	-

■ Bond redemption schedule (Billions of yen)



Consolidated Balance Sheet for FY2023 First Half Period



Assets						
Account name	FY2022 As of Mar-31,2023	FY2023 As of Sep-30,2023	change			
Current assets						
Cash and deposits	278,524	184,362	△ 94,162			
Accounts receivable - trade	16,018	17,005	987			
Contract assets	980	1,930	950			
Short-term investment securities	2,000	- 07.240	△ 2,000			
Inventories	59,763	97,210	37,447			
Other	36,835	74,026	37,191			
Allowance for doubtful accounts	△ 18	△ 17	0			
Total current assets	394,103	374,518	△ 19,585			
Fixed assets						
Property, plant and equipment						
Buildings and structures	276,118	603,180	327,062			
Machinery, equipment and vehicles	10,527	23,600	13,072			
Tools, furniture and fixtures	8,541	11,173	2,632			
Land	490,806	648,406	157,599			
Construction in progress	161,387	25,126	△ 136,260			
Real estate in progress	381,712	56,079	△ 325,633			
Beneficial interests in real estate trust	575,480	575,976	495			
Other	1,746	1,751	5			
Total Property, plant and equipment	1,906,321	1,945,295	38,974			
Intangible assets						
Leasehold right	55,388	55,745	356			
Goodwill	11,065	11,041	∆ 24			
Other	5,609	6,462	853			
Total intangible assets	72,063	73,249	1,185			
Total intaligible assets	72,003	73,249	1,103			
Investments and other assets						
Investment securities	59,801	109,054	49,252			
Equity investments	22,987	22,594	△ 393			
Long-term loans receivable	103,785	68,132	△ 35,652			
Retirement benefit asset	557	544	△ 12			
Deferred tax assets	770	793	23			
Other	49,061	50,229	1,167			
Allowance for doubtful accounts	△ 1,017	△ 1,008	9			
Total investments and other assets	235,946	250,341	14,395			
Total fixed assets	2,214,331	2,268,887	54,555			
Total assets	2,608,435	2,643,405	34,969			

			(millions of yen)
J	iabilities	T	Т
Account name	FY2022 As of Mar-31,2023	FY2023 As of Sep-30,2023	change
Current liabilities			
Notes and accounts payable - trade	15,400	10,432	△ 4,967
Short-term borrowings	90,973	127,705	36,731
Current portion of bonds payable	950	13,000	12,050
Income taxes payable	7,766	2,965	△ 4,801
Contract liabilities	19,308	19,481	172
Provision for bonuses	1,666	1,893	226
Other	38,351	31,601	△ 6,749
Total current liabilities	174,418	207,079	32,661
Long-term liabilities			
Bonds payable	253,000	240,950	△ 12,050
Long-term borrowings	1,257,097	1,249,834	△ 7,263
Leasehold and guarantee deposits received	95,181	98,739	3,557
Long-term deposits received	1,268	1,262	△ 5
Retirement benefit liability	2,016	2,027	11
Provision for retirement benefits for directors	1,181	1,248	66
Provision for dismantling cost of fixed assets	2,689	2,683	△ 6
Deferred tax liabilities	130,864	132,958	2,093
Other	4,928	4,324	△ 603
Total long-term liabilities	1,748,228	1,734,030	△ 14,198
Total liabilities	1,922,646	1,941,110	18,463
N	let assets		
Shareholders' equity			
Capital stock	89,500	89,500	-
Capital surplus	32,585	32,585	-
Retained earnings	500,137	496,620	△ 3,516
Treasury stock	△ 11,507	△ 11,507	-
Total shareholders' equity	610,716	607,199	△ 3,516
Accumulated other comprehensive			
income Valuation difference on available-for-sale securities	20,622	22,586	1,963
Deferred gains or losses hedges	952	1,170	218
Foreign currency translation adjustment	42,649	59,684	17,035
Remeasurements of defined benefit plans	△ 317	∆ 275	42
Total accumulated other comprehensive income	63,906	83,165	19,259
Non-controlling interests	11,166	11,930	763
Total net assets	685,789	702,295	16,506
Total liabilities and net assets	2,608,435	2,643,405	34,969

Consolidated Income Statement for FY2023 First Half Period



(millions of yen)

	(millions o				
Account name	FY2022 1H(Apr-Sep)	FY2023 1H(Apr-Sep)	change		
Operating revenue	156,160	125,269	△ 30,890		
Cost of revenue from operations	103,975	91,731	△ 12,244		
Operating gross profit	52,184	33,537	△ 18,646		
Selling, general and administrative expenses	12,797	15,181	2,383		
Operating income	39,387	18,356	△ 21,030		
Interest income	592	448	△ 144		
Dividend income	110	199	89		
Compensation income	963	677	△ 285		
Equity in earnings of affiliates	836	822	△ 13		
Foreign exchange gains	616	592	△ 23		
Other	1,253	1,236	△ 16		
Non-operating income	4,372	3,978	△ 393		
Interest expenses	3,877	4,287	409		
Finance charges and fees	600	698	98		
Other	201	104	△ 96		
Non-operating expenses	4,679	5,090	411		
Ordinary income	39,080	17,244	△ 21,835		
Gain on sales of fixed assets	118	2,319	2,200		
Gain on sale of investment securities	-	584	584		
Other	245	627	382		
Extraordinary income	363	3,531	3,167		
Loss on sales of fixed assets	4	-	△ 4		
Loss on retirement of non-current assets	15	53	37		
Loss on reduction of fixed assets	241	48	△ 192		
Loss on business restructuring	192	-	△ 192		
Other	38	23	△ 14		
Extraordinary losses	492	125	△ 367		
Income before income taxes	38,951	20,650	△ 18,300		
Income taxes - current	11,814	5,587	△ 6,227		
Income taxes - deferred	590	1,013	422		
Profit	26,546	14,050	△ 12,496		
Profit attributable to non-controlling interests	264	312	47		
Profit attributable to owners of parent	26,282	13,737	△ 12,544		



Description regarding future forecast in this report are based on information available on the day of the announcement, as analyzed and judged by Mori Building. Therefore, these forecasts are subject to inherent risks and uncertainty, and actual results may differ due to changes in various factors.